


Open School

How to Access the IHI Open School Online Courses

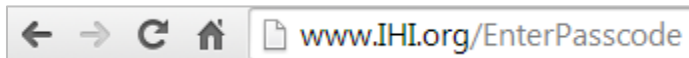
Step 1: Login to IHI.org.

- Go to www.IHI.org/Login. If you are not yet registered, please click the “Register Now” button to do so.

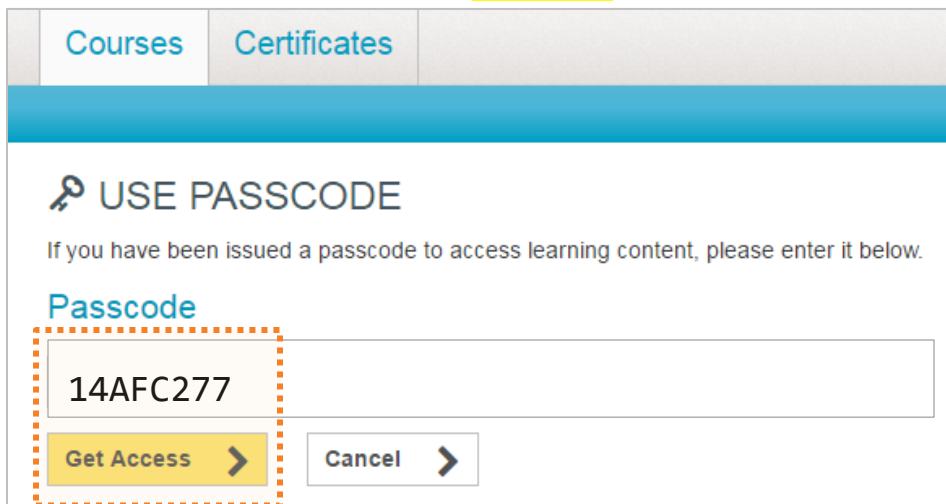


Step 2: Enter your group’s passcode.

- After you have successfully logged in, go to www.IHI.org/EnterPasscode.



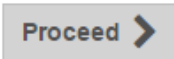
- Enter your group’s 8-digit passcode **14AFC277** and click the “Get Access” button.



- A confirmation message will appear, indicating you have joined your group and inviting you into the courses.



The passcode you entered has been verified. You have joined the subscription.



Step 3: Take courses.

- Now that you are registered for the courses, return directly to your learning using the following link: www.IHI.org/OnlineCourses. Bookmark the link for easy access.